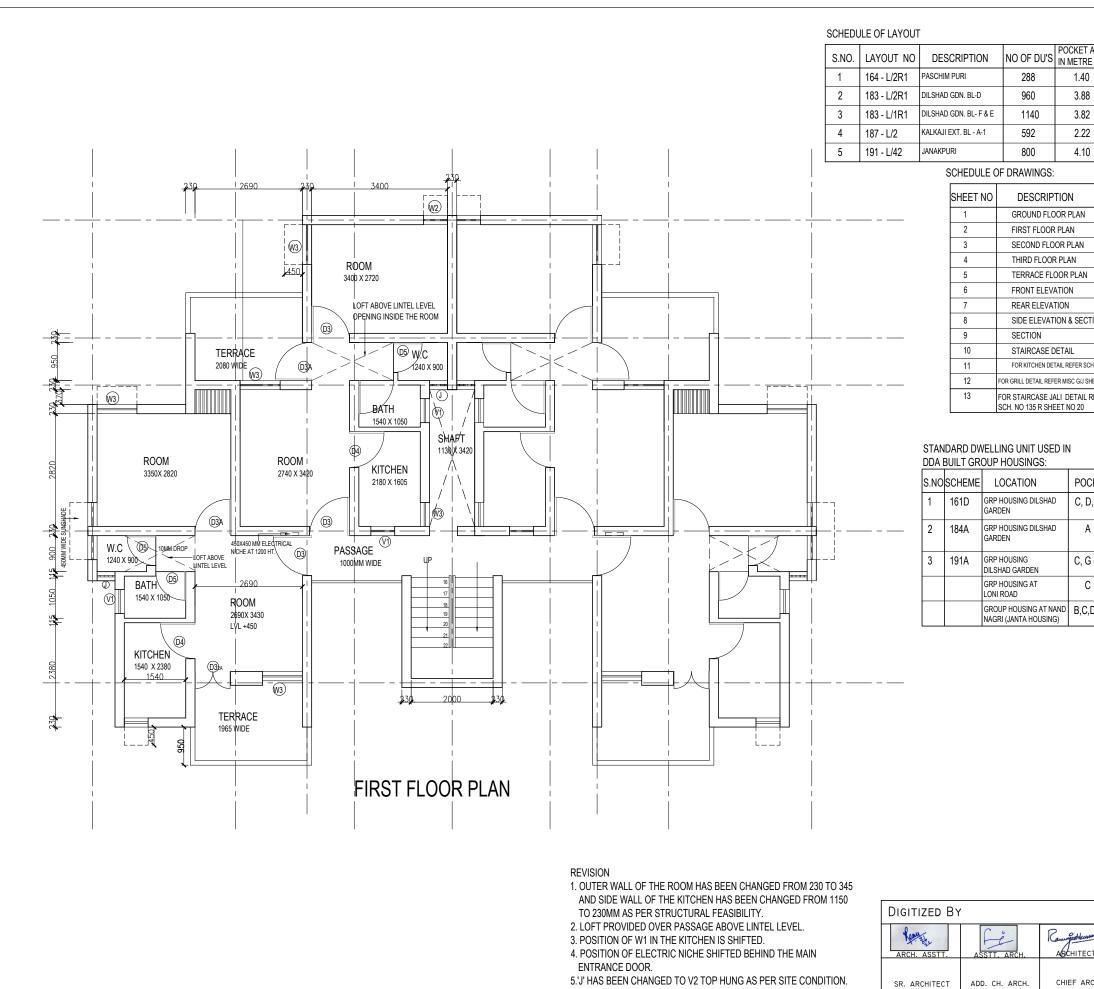
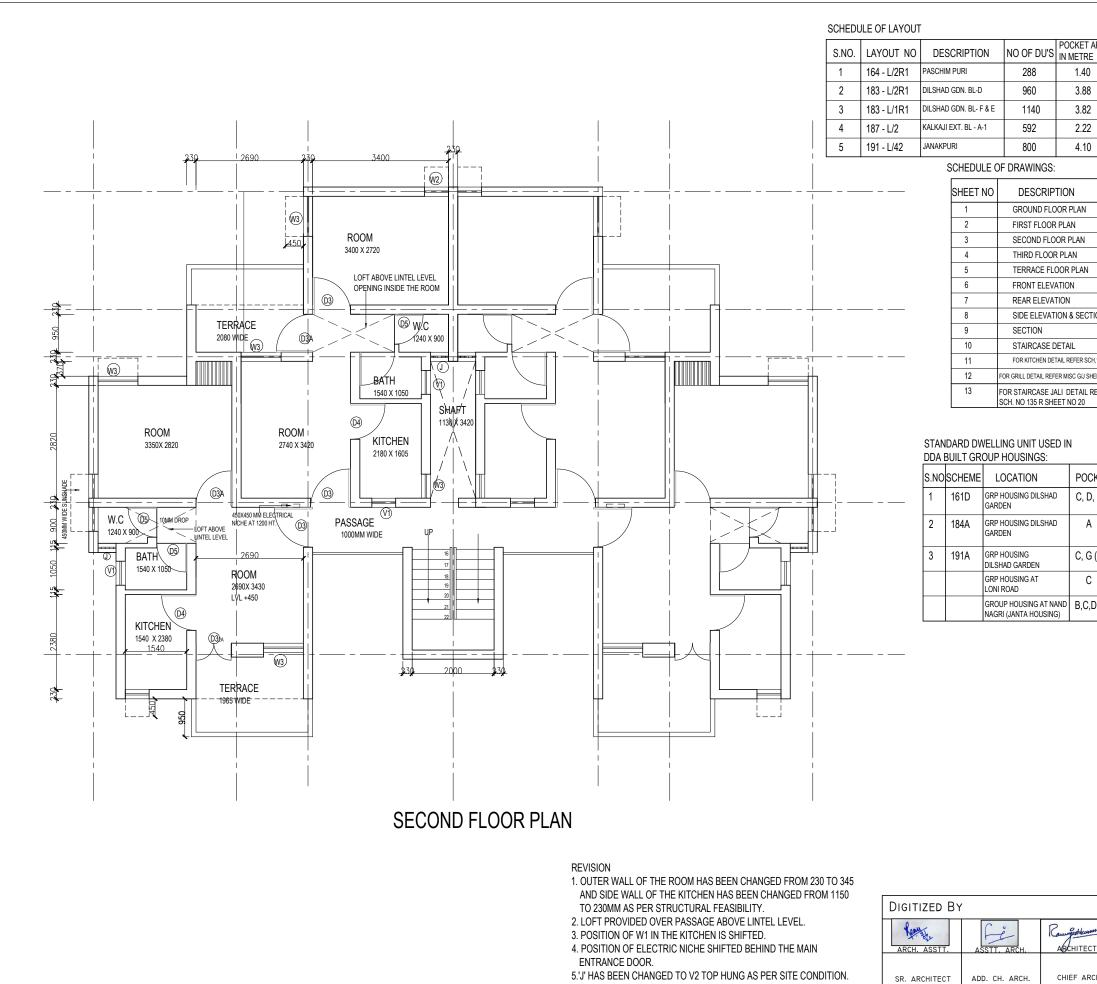


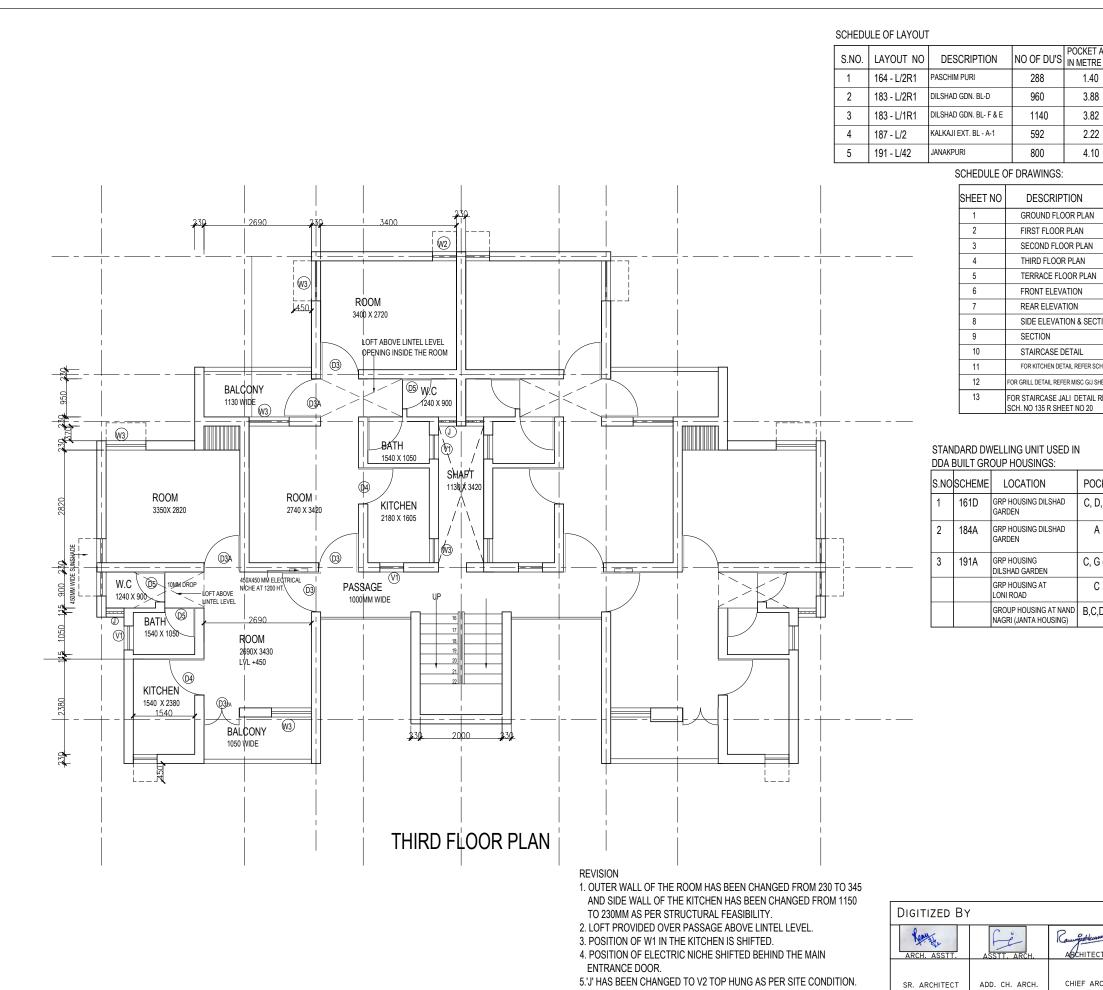
			,	ЭĽ	
ET AREA TRE		G		ĝ	
.40		□ ~\$	Ш	-0	⊔</td
.88	HOL	JSING 8	URBAN	PROJEC	T WINGS
.82					
.22	AREA S	TATEM	ENT:-		
.10	1 COVE	RED	AREA PE	RDU	AT ALL FLOOR
					= 40.0 SQ.M
	•				.30 SQ.M.
N					
	SCHEDUL	E OF DO	OR AND WI	NDOWS	
N	TYPE	SI	ZE	R	EMARK
AN	D3	950 X	2050	SINGLE	SHUTTER
	D3A	900 X	2050	SINGLE	SHUTTER
	D3 2A	900 X	2050	DOUBL	E SHUTTER
ECTION	D4	850 X	2050	SINGLE	SHUTTER PARTLY
	D5	750 X	2050	SINGLE	SHUTTER PARTLY
R SCH,161B	D6	700 X	2050	SINGLE	SHUTTER
/J SHEET NO 3	W1	600 X	850	SINGLE	SHUTTER
AIL REFER 20	W2	600 X	1200	SINGLE	SHUTTER
	W3	1000	X 1200	DOUBLE	SHUTTER
	V1	600 X	600	SINGLE	SHUTTER
	J	450 X	450	C.C JALI	
OCKET	0	950 X	2050	OPENIN	IG
, D, E & F	0'	900 X	2050	OPENIN	G
, G (LIG) C ,C,D, & E	STANDARD	VERSION UNIT PLA SE ORIG T TITL DARE OUSI	FROM ORI AN SCHEMI INAL TRACI E : D DES NG	GINAL DRA E NO.161D NG HAS T	AWING (TRACING) .FOR ANY O BE REFERRED.
	GROUN			AN	drg. no. I
					Sch.no. 161D
	ARCH. A	SSTT.	ASSTT.	ARCH.	ARCHITECT
	SR. ARCH	IITECT	ADD. CH	. ARCH.	CHIEF ARCH.
	DATE :	SEPT.,	2010	SCAL	E : I:50
TECT ARCH.		_	FFICE OF	THE SR.	PROJECT WING, ARCHITECT, MINAR, D.D.A.



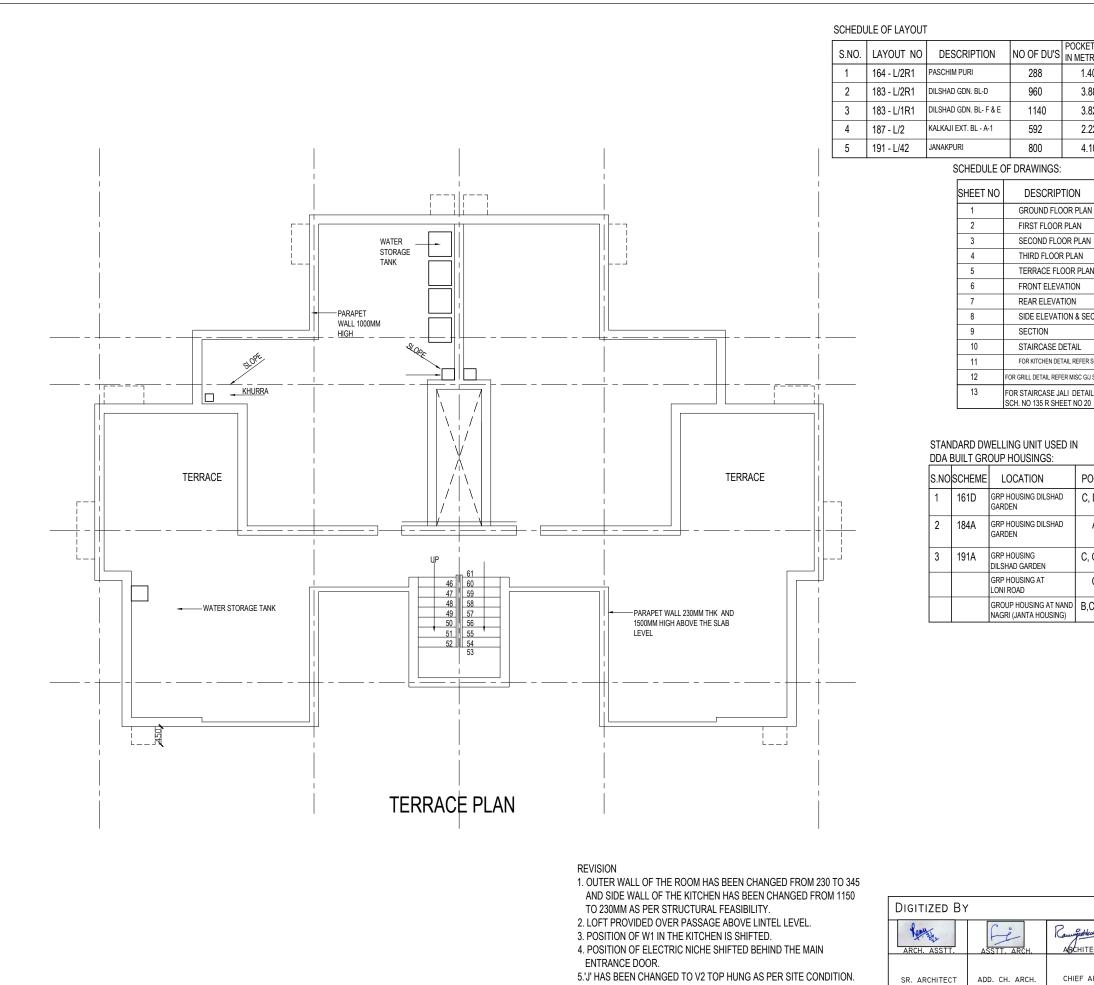
				Ĵ,		
ET AREA		G			ЦШ	
40		∐ -∿	Ц	Ц	<∕⊔⊔	
.88	НО	USING 8	URBAN	PROJEC	T WIN	GS
.82						
.22	AREA S	STATEM	ENT:-			
.10				נוח ם:	۸Τ ۸Ι	L FLOOR
						40.0 SQ.M
			AREA PEI			
	2.07.07	0/102 /				
N	SCHEDUL	LE OF DO	OR AND WI	NDOWS		
N	ТҮРЕ	SI	ZE	R	EMARK	
N	D3	950 X			SHUTT	=R
un	D3A	900 X			SHUTT	
	D3 2A	900 X			E SHUTT	
CTION	D3 2A	850 X				R PARTLY
	D5	750 X				RPARTLY
SCH,161B	D6	700 X		SINGLE		
IL REFER	W1	600 X		SINGLE		
)	W2	600 X		SINGLE		
	W3		X 1200	DOUBLE		
	V1	600 X		SINGLE		:R
	J	450 X		C.C JALI		
OCKET	0	950 X		OPENIN	-	
, D, E & F	0'	900 X	2050	OPENIN	G	
A						
, G (LIG) C						
	NOTE					
C,D, & E	NOTE: THIS DRAV	VING HAS	BEEN DIG	TIZED/ RA	STERED	IN
	AUTOCAD	VERSION	FROM ORI	GINAL DRA	WING (TRACING)
	STANDARE OFFICIAL L					
	PROJEC					N (
	STAN			IGN F	OR	W E
	LIG H	OUSI	NG			× × s
	SHEET	TITLE	:		DDC	NO. 2
	FIRST	FLOO	R PLA	N	DRG.	NU. Z
					Sch.	no. 161D
	ARCH. A	ASSTT.	ASSTT.	ARCH.	AR	CHITECT
	SR. ARCI	HITECT	ADD. CH	. ARCH.	сні	EF ARCH.
	DATE :	SEPT.,	2010	SCAL	E : I:50)
umma		5				
ECT		_	IOUSING 8 FFICE OF			
ARCH.	H		AST ZON			
	l	1				



		\sim	~					
				<u>ال</u> ،				
ET AREA				1	20			
.40	но		URBAN I		T WIN	GS		
3.88				NOULO		00		
.82								
.22	AREA STATEMENT:-							
.10		RED	ARFA PF	RDU	ΔΤ ΔΙ	L FLOOR		
						40.0 SQ.M		
			AREA PER					
AN								
111	SCHEDUL	E OF DO	OR AND WIN	DOWS				
N	ТҮРЕ	CI.	ZE	D	EMARK			
		-				-D		
AN	D3	950 X		SINGLE				
	D3A	900 X		SINGLE				
ECTION	D3 2A	900 X						
		850 X						
	D5	750 X				RPARTLY		
R SCH,161B G/J SHEET NO 3	D6	700 X		SINGLE				
AIL REFER	W1	600 X		SINGLE				
20	W2	600 X		SINGLE				
	W3		X 1200	DOUBLE				
	V1	600 X		SINGLE	SHUTTE	R		
	J	450 X	450	C.C JALI				
OCKET	0	950 X		OPENIN	-			
C, D, E & F	0'	900 X	2050	OPENIN	G			
A								
Λ								
C, G (LIG)								
С								
-	NOTE:							
8,C,D, & E		VING HAS	BEEN DIGIT	IZED/ RAS	STERED	IN		
			FROM ORIG		,	/		
	OFFICIAL U		AN SCHEME	NO. 161D.	FOR AN	Y		
				NG HAS TO) BE RE			
				NG HAS TO) BE RE			
	PROJEC		E :		-			
	STAN	DARE	e : DESI		-	FERRED.		
		DARE	e : DESI		-	FERRED.		
	STAN	DARE OUSI	e : DESI NG		OR	FERRED.		
	STAN LIG H SHEET	DARE OUSI TITLE	e : DESI NG	GN F	OR drg.	FERRED.		
	STAN LIG H SHEET	DARE OUSI TITLE	e : DESI NG :	GN F	OR drg.	FERRED.		
	STAN LIG H SHEET	DARE OUSI TITLE	e : DESI NG :	GN F	OR drg.	FERRED.		
	STAN LIG H SHEET	DARE OUSI TITLE	e : DESI NG :	GN F	OR drg.	FERRED.		
	STAN LIG H SHEET	DARE OUSI TITLE D FLC	e : DESI NG :	GN F	OR DRG. Sch.	FERRED.		
	STAN LIG H SHEET SECON	DARE OUSI TITLE D FLC	e : DESI NG : DOR PL	GN F	OR DRG. Sch.	FERRED. w w s e no. 3 no. 161D		
	STAN LIG H SHEET SECON	DARE OUSI TITLE D FLC	E : DESI NG : DOR PL, ASSTT.	GN F AN	OR DRG. Sch.	FERRED. w w s e no. 3 no. 161D		
	STAN LIG H SHEET SECON	DARE OUSI TITLE D FLC	e : DESI NG : DOR PL	GN F AN	OR DRG. Sch.	FERRED. www_s NO. 3 no. 161D CHITECT		
	STAN LIG H SHEET SECON ARCH. A	DARE OUSI TITLE D FLC	E : DESI NG : DOR PLA ASSTT.	GN F AN ARCH.	OR DRG. Sch.	FERRED. NO. 3 NO. 161D CHITECT EF ARCH.		
kunner (*	STAN LIG H SHEET SECON ARCH. A	DARE OUSI TITLE D FLC ASSTT.	E : DESI NG : DOR PL/ ASSTT. ADD. CH. 2010	GN F AN ARCH. SCALI	DRG. DRG. Sch.I ARC CHI E : 1:50	FERRED. NO. 3 NO. 161D CHITECT EF ARCH.		
Hummer	STAN LIG H SHEET SECON ARCH. A	DARE OUSI TITLE D FLC SSSTT.	E : DESI NG : DOR PLA ASSTT.	GN F AN ARCH. SCALI	OR DRG. Sch.I ARC CHII E : 1:50	FERRED. NO. 3 NO. 161D CHITECT EF ARCH. CT WING,		



		\bigcirc	C	<i></i>				
ET AREA		IG]][I		
IRE								
40	НО	USING 8	URBAN	PROJEC	T WIN	GS		
.88								
.82	AREA STATEMENT:-							
22	AREAS	STATEM	ENT:-					
10						LL FLOOF		
						40.0 SQ.M		
	2. STAIR	CASE A	AREA PEI	K DU = 3	.30 SQ	.M.		
N			~~					
N	SCHEDUL	LE OF DO	OR AND WI	NDOWS				
v	TYPE		ZE	R	EMARK			
٨N	D3	950 X	2050	SINGLE	SHUTT	ER		
	D3A	900 X	2050	SINGLE	SHUTT	ER		
ECTION	D3 2A	900 X	2050	DOUBL	E SHUTI	TER		
	D4	850 X	2050	SINGLE	SHUTTE	RPARTLY		
	D5	750 X	2050	SINGLE	SHUTTE	RPARTLY		
8 SCH,161B	D6	700 X	2050	SINGLE	SHUTTE	R		
J SHEET NO 3	W1	600 X	850	SINGLE	SHUTTE	R		
0	W2	600 X		SINGLE	SHUTTE	R		
	W3	1000	X 1200	DOUBLE	SHUTT	ER		
	V1	600 X		SINGLE		R		
	J	450 X		C.C JAL				
OCKET	0	950 X		OPENIN				
, D, E & F	0'	900 X	2050	OPENIN	G			
A								
, G (LIG)								
С								
00 0 5	NOTE:							
C,D, & E	THIS DRAV							
	AUTOCAD STANDARE				- 1)		
	OFFICIAL U							
		- -	F .					
	STAN		DFS	IGN F	OR	\times		
	LIG H					W E		
	SHEET					Ś		
	THIRD			NI.	DRG.	NO. 4		
		I LOO	RILA	N	Sch	no. 161D		
					0011.			
	ARCH. A	ASSTT.	ASSTT.	ARCH.	AR	CHITECT		
				Anom				
	SR. ARCI	HITECT	ADD. CH	. ARCH.	СНІ	EF ARCH.		
	DATE ·	SEPT.,	2010	SCAL	E : 1:50)		
umma				UUAL				
ECT			IOUSING 8			,		
		_	AST ZON					
ARCH.	'''L V	* ⁻		,, .0				

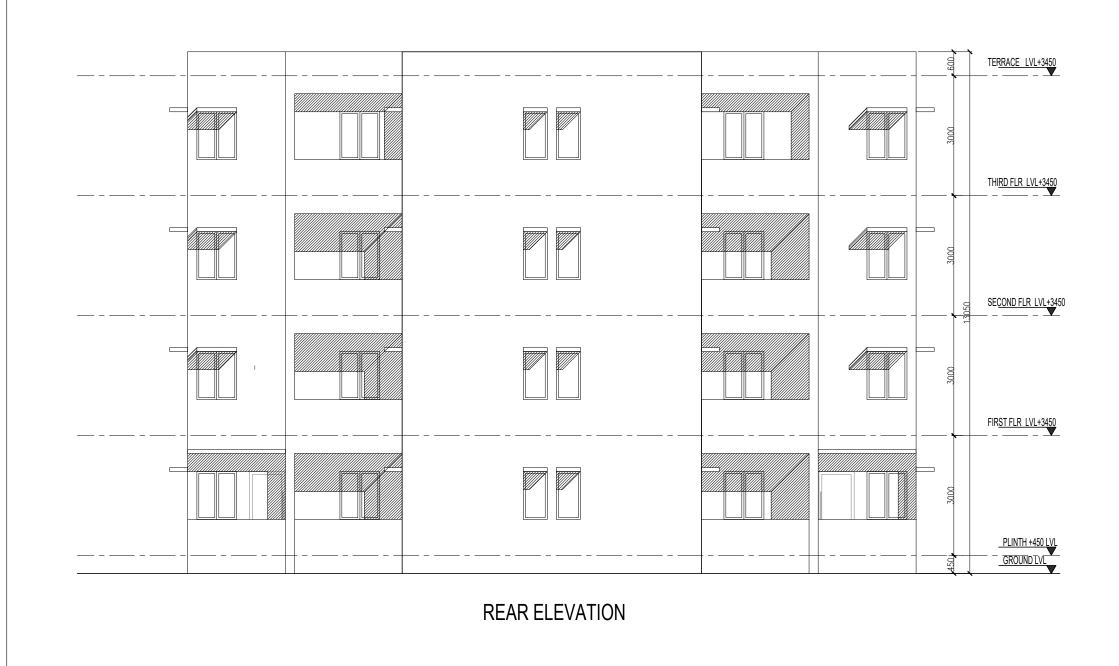


	1					
ET AREA TRE		R			- L	
.40	но		URBAN I			GS
.88				NOULO	I VVIIN	00
.82						
.22	AREA S	STATEM	ENT:-			
.10		RED 4	AREA PE	RDII	ΔΤ ΔΙ	LL FLOOR
						40.0 SQ.M
			AREA PER			
N N	_					
111	SCHEDU	LE OF DO	OR AND WI	DOWS		
N	ТҮРЕ	CI	ZE	р	EMARK	
		-				
AN	D3		2050	SINGLE		
	D3A		2050	SINGLE		
ECTION	D3 2A	900 X				
	D4		2050			RPARTLY
	D5	750 X				RPARTLY
R SCH,161B	D6	700 X		SINGLE		
AIL REFER	W1	600 X		SINGLE		
10	W2		1200	SINGLE		
	W3	1000	X 1200	DOUBLE		
	V1	600 X		SINGLE		R
	J	450 X		C.C JALI		
OCKET	0	950 X		OPENIN	G	
, D, E & F	0'	900 X	2050	OPENIN	3	
A						
Π						
c, G (LIG)						
С						
-	NOTE:					
,C,D, & E	-	VING HAS	BEEN DIGIT	IZED/ RAS	STERED	IN
			FROM ORIO		(,
			AN SCHEME INAL TRACII			
	PROJEC					N V
			D DESI	GIN F	UR	W E
	LIG H	0021	NG			s
	SHEET	TITLE	:		DRG	NO. 5
	TERRA	CE FL	_OOR P	LAN		
					Sch.	no. 161D
	ARCH. A	ASSTT.	ASSTT.	ARCH.	ARG	CHITECT
	SR. ARC	нітест	ADD. CH.	ARCH.	СНІ	EF ARCH.
	DATE :	SEPT.,	2010	SCAL	E : I:50)
leuming						
TECT		_	OUSING &			
		_	FFICE OF			
ARCH.		•				



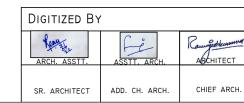
DIGITIZED BY	,	
ARCH. ASSTT.	ASSTT. ARCH.	ABCHITECT
SR. ARCHITECT	ADD. CH. ARCH.	CHIEF ARCH.

	ÌĞ			
HO	USING 8	URBAN	PROJEC	T WINGS
	STATEM			
(INCLU	UDING S		E AREA)	AT ALL FLO) = 40.0 SQ. .30 SQ.M.
SCHEDU	ILE OF DO	or and wi	NDOWS	
TYPE	SI	ZE	R	EMARK
D3	950 X	2050	SINGLE	SHUTTER
D3A	900 X	2050	SINGLE	SHUTTER
D3 2A	900 X	2050	DOUBLE	E SHUTTER
D4	850 X	2050	SINGLE	SHUTTER PARTLY
D5	750 X	2050	SINGLE	SHUTTER PARTLY
D6	700 X	2050	SINGLE	SHUTTER
W1	600 X	850	SINGLE	SHUTTER
W2	600 X	1200	SINGLE	SHUTTER
W3	1000 2	X 1200	DOUBLE SHUTTER	
V1	600 X	600	SINGLE SHUTTER	
J	450 X	450	C.C JALI	
0	950 X	2050	OPENIN	G
0'	900 X	2050	OPENING	
AUTOCAD STANDARI OFFICIAL U PROJEC STAN LIG H SHEET	VERSION D UNIT PL/ USE ORIGI TT TITL IDARE IOUSI TITLE	AN SCHEME INAL TRACII E : D DES NG	GINAL DRA NO.161D NG HAS TO	AWING (TRACING) FOR ANY D BE REFERRED.
THIS DRAV AUTOCAD STANDARI OFFICIAL U PROJEC STAN LIG H SHEET	VERSION D UNIT PL/ USE ORIGI TT TITL IDARE IOUSI TITLE Γ ELE\	FROM ORIG AN SCHEME INAL TRACII E : D DES NG :	GINAL DRA NO.161D NG HAS TO	AWING (TRACING) FOR ANY D BE REFERRED.
THIS DRAV AUTOCAD STANDARI OFFICIAL U PROJEC STAN LIG H SHEET FRONT	VERSION D UNIT PL/ USE ORIG T TITL IDARE IOUSI TITLE Γ ELE\	FROM ORIG AN SCHEME INAL TRACII E : D DES NG : /ATION	SINAL DR/ NO.161D NG HAS T(IGN F	WING (TRACING) FOR ANY D BE REFERRED. TOR DRG. NO. 5 Sch.no. 161
THIS DRAV AUTOCAD STANDARI OFFICIAL U PROJEC STAN LIG H SHEET FRONT	VERSION D UNIT PL/ USE ORIG T TITL IDARE IOUSI TITLE Γ ELE\	FROM ORIG AN SCHEME INAL TRACII E : D DES NG : /ATION ASSTT.	ARCH.	WING (TRACING) FOR ANY D BE REFERRED. FOR wy DRG. NO. 5 Sch.no. 161 ARCHITECT



DIGITIZED BY	,	
ARCH. ASSTT.	ASSTT. ARCH.	ABCHITECT
SR. ARCHITECT	ADD. CH. ARCH.	CHIEF ARCH.

	΢				
HO	USING 8	URBAN	PROJEC	T WINGS	
1. COV (INCLU	JDING S	AREA PE	E AREA)	AT ALL FLOC = 40.0 SQ.N .30 SQ.M.	
SCHEDU	LE OF DO	or and Wi	NDOWS		
TYPE	SI	ZE	R	EMARK	
D3	950 X	2050	SINGLE	SHUTTER	
D3A	900 X	2050	SINGLE	SHUTTER	
D3 2A	900 X	2050	DOUBLE	E SHUTTER	
D4	850 X	2050	SINGLE	SHUTTER PARTLY	
D5	750 X	2050	SINGLE	SHUTTER PARTLY	
D6	700 X	2050	SINGLE	SHUTTER	
W1	600 X	850	SINGLE	SHUTTER	
W2	600 X	1200	SINGLE	SHUTTER	
W3	1000	X 1200	DOUBLE	SHUTTER	
V1	600 X	600	SINGLE	SHUTTER	
J	450 X	450	C.C JALI		
0	950 X	2050	OPENIN	G	
0'	900 X	2050	OPENING		
AUTOCAD STANDARI OFFICIAL I	VERSION D UNIT PLJ JSE ORIG T TITL DARE IOUSI TITLE	AN SCHEME INAL TRACII E : D DES NG :	GINAL DRA NO.161D NG HAS TO	AWING (TRACING) FOR ANY D BE REFERRED.	
ARCH. A		ASSTT. ADD. CH.		ARCHITECT	
DATE	SEPT.,	2010	SCAL	E : I:50	
U P HOUSING & URBAN PROJECT WING, OFFICE OF THE SR. ARCHITECT, EAST ZONE, VIKAS MINAR, D.D.A.					



SIDE ELEVATION

